

2.4mm FLAT TOP LED LAMP

WP443YDT

YELLOW

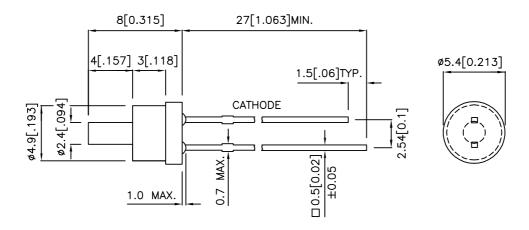
Features

- LOW POWER CONSUMPTION.
- •I.C.COMPTATIBLE.
- LONG LIFE SOLID STATE RELIABILITY.
- FITS 2.4mm HOLE IN PANEL UP TO 4mm THICK.
- RoHS COMPLIANT.

Description

The Yellow source color devices are made with Gallium Arsenide Phosphide on Gallium Phosphide Yellow Light Emitting Diode.

Package Dimensions



Notes:

- 1. All dimensions are in millimeters (inches).
- 2. Tolerance is ±0.25(0.01") unless otherwise noted.
- $3. \ \mbox{Lead}$ spacing is measured where the leads emerge from the package.
- 4. Specifications are subject to change without notice.

SPEC NO: DSAE9394 REV NO: V.2 DATE: APR/18/2005 APPROVED: J. Lu CHECKED: Allen Liu DRAWN: W.J.ZHU PAGE: 1 OF 4 ERP:1101004606

Kingbright

Selection Guide

Part No.	Dice	Lens Type	lv (mcd) @ 10mA		Viewing Angle
		,	Min.	Тур.	2 θ 1/2
WP443YDT	YELLOW (GaAsP/GaP)	YELLOW DIFFUSED	1	5	100°

Note

Electrical / Optical Characteristics at Ta=25°C

Symbol	Parameter	Device	Тур.	Max.	Units	Test Conditions
λpeak	Peak Wavelength	Yellow	590		nm	IF=20mA
λD	Dominant Wavelength	Yellow	588		nm	IF=20mA
Δλ1/2	Spectral Line Half-width	Yellow	35		nm	IF=20mA
С	Capacitance	Yellow	20		pF	VF=0V;f=1MHz
VF	Forward Voltage	Yellow	2.1	2.5	V	IF=20mA
IR	Reverse Current	Yellow		10	uA	VR = 5V

Absolute Maximum Ratings at Ta=25°C

Parameter	Yellow	Units		
Power dissipation	105	mW		
DC Forward Current	30	mA		
Peak Forward Current [1]	140	mA		
Reverse Voltage	5	V		
Operating / Storage Temperature	-40°C To +85°C			
Lead Solder Temperature [2]	ad Solder Temperature [2] 260°C For 3 Seconds			
Lead Solder Temperature [3]	ead Solder Temperature [3] 260°C For 5 Seconds			

Notes:

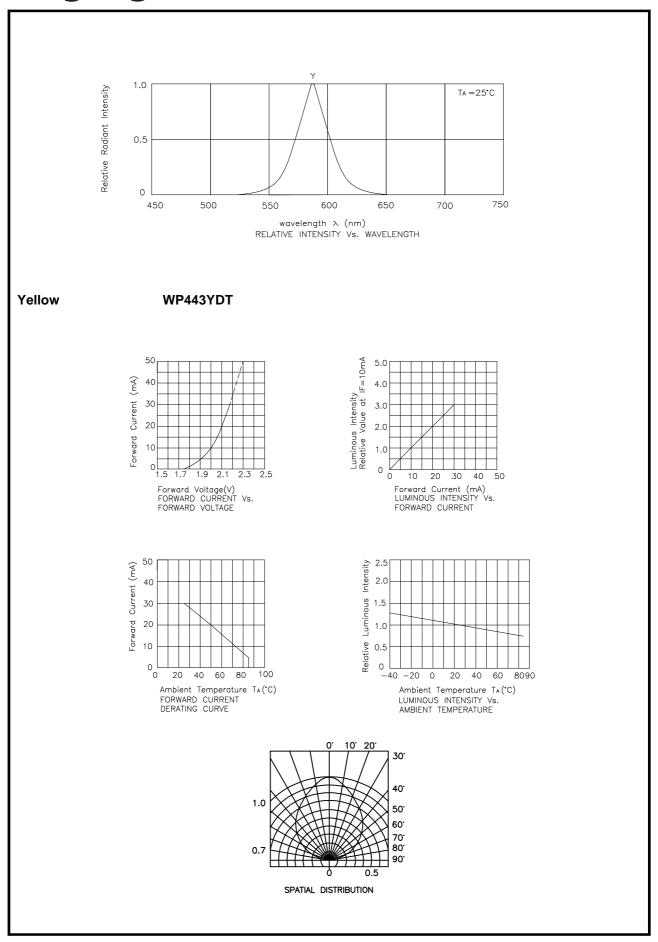
- 1. 1/10 Duty Cycle, 0.1ms Pulse Width.
- 2. 2mm below package base.
- 3. 5mm below package base.

 SPEC NO: DSAE9394
 REV NO: V.2
 DATE: APR/18/2005
 PAGE: 2 OF 4

 APPROVED: J. Lu
 CHECKED: Allen Liu
 DRAWN: W.J.ZHU
 ERP:1101004606

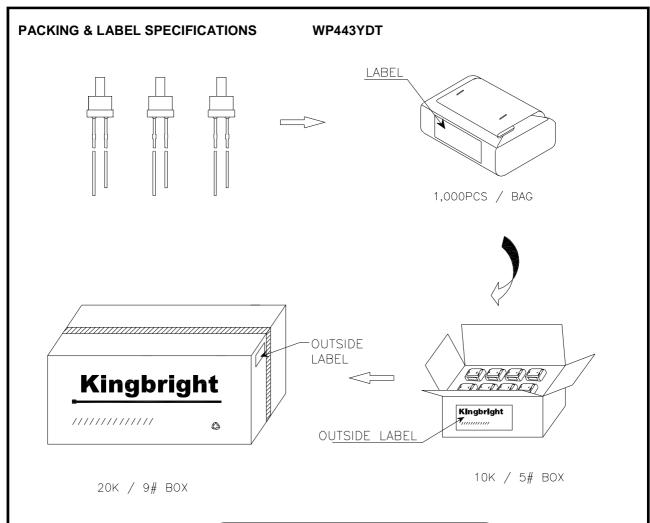
 $^{1. \}theta 1/2$ is the angle from optical centerline where the luminous intensity is 1/2 the optical centerline value.

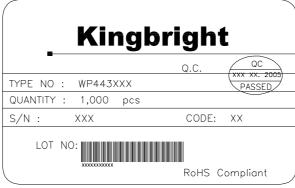
Kingbright



SPEC NO: DSAE9394 APPROVED: J. Lu REV NO: V.2 CHECKED: Allen Liu DATE: APR/18/2005 DRAWN: W.J.ZHU PAGE: 3 OF 4 ERP:1101004606

Kingbright





Remarks:

If special sorting is required (e.g. binning based on forward voltage, luminous intensity, or wavelength), the typical accuracy of the sorting process is as follows:

- 1. Wavelength: +/-1nm
- 2. Luminous Intensity: +/-15%
- 3. Forward Voltage: +/-0.1V

Note: Accuracy may depend on the sorting parameters.

SPEC NO: DSAE9394 APPROVED: J. Lu REV NO: V.2 CHECKED: Allen Liu DATE: APR/18/2005 DRAWN: W.J.ZHU PAGE: 4 OF 4 ERP:1101004606